O/o The Director of Treasuries and Accounts, Andhra Pradesh, Amaravati @ Mangalagiri.

Cir. Memo. No. FIN02-14056/2/2021-F SEC-DTA Dated: 01/11/2024

Sub: National Pension System - Functionality for updation of
 Name, DOB, DOJ, and DOR for Govt. Subscriber in the PRAN Account are enabled at nodal office level in the CRA system
 Procedural instructions issued - Reg.

Ref: 1. Cir.Memo.No FIN02-14056/2/2021-F SEC-DTA.Dated:09/08/2023 of the DTA.

- 2. Lr. No. FIN02-14056/2/2021-F SEC-DTA , Dated: 11/01/2024 of the DTA.
- 3. Mail received from Protean-CRA, Dated 03/09/2024.

*_*_*

Attention of all the District Treasury and Accounts Officers of District Treasuries in the State is invited to the reference in 1st cited, where this office has issued procedural instructions for modifying Name, Date of Birth, Date of Joining and Date of Retirement details of the NPS subscribers PRAN Accounts under GoAP. However, the said procedure was stopped by the Protean-CRA.

Further, the ProCRA vide reference 3rd cited has informed this office that, the functionality for updation/modification of Name, DOB, DOJ, and DOR of Government employees was enabled in the CRA system and the said facility can be utilized by referring to Standard Operating Procedure (SOP).

The process flow of new functionality enabled in the CRA system is as follows based on type of the request.

1 . Name Change Request

i). Type of Request: Name Change (Ex: Name Change from XXXXXX to YYYYY)

The DDOs / Treasury Officers / PAOs are allowed to initiate the name change request duly uploading the following supporting documents at respective fields enabled.

- a). Self-attested gazette copy
- b). Self-attested POI (Proof of Identity) in old name
- c). Self-attested POI (Proof of Identity) in new name
- d). Extract of service register / records with new name
- e). Proof of bank account with new name
- f). S2 Form

ii). Type of Request: Name change after Marriage

The DDOs / Treasury Officers / PAOs are allowed to initiate the name change request duly uploading the following supporting documents at respective fields enabled.

- a). Self-attested gazette copy/Marriage Certificate
- b). Self-attested POI (Proof of Identity) in old name
- c). Self-attested POI (Proof of Identity) in new name
- d). Extract of service register / records with new name
- e). Proof of bank account with new name
- f). S2 Form.

iii). Type of Request: Corrections and other

The DDOs / Treasury Officers / PAOs are allowed to initiate the name change request duly uploading the following supporting documents at respective fields enabled.

- a). Self-attested POI (Proof of Identity)
- b). Extract of service register / records
- c). S2 Form

GSR IN Name Change Request can be authorized accordingly: (a) In case of Subscriber name change request is initiated by the DDO, the Treasury office / PAO office has to verify and after

accepting the request, it has to be authorized at the DTA office. (b) In case PAO/DTO nodal office has initiated change request directly, the DTA office has to authorize the same. If the uploaded supporting documents are not satisfied, the Treasury Office/PAO Office/DTA office can reject such request.

2. Modification in Date of Birth (DoB), Date of Joining (DoJ) and Date of Retirement (DoR)

The Treasury Officers/PAOs are further informed that, without Authorization at the DTA office, the CRA facilitates for modifying the following change requests .

The DDOs / Treasury Officers / PAOs are allowed to initiate DoB/DoJ /DoR change request duly uploading anyone of the below said documents as proof.

Request Type		Date of Joining	Modification in Date of Retirement (DoR)
Documents to be uploaded as proof	iii). High School Mark Sheet (SSC	II) Employee ID	l).Appointment Letter/Offer Letter ll). Employee ID card

If change request is initiated by the DDO, the Treasury office / PAO office has to verify and authorize the request in their logins. In case PAO/DTO office has initiated change request in maker login, the checker user of same office will take authorize the request.

In this regard, all Treasury Officers are instructed to follow the above said procedure for modifying/changing Name, DoB, DoJ and DoR details in PRAN Account of the subscriber.

Therefore, all DTAOs in the State are requested to take necessary action to communicate these instructions to all the Divisional Sub Treasuries / Sub Treasuries / Drawing and Disbursing Officers under their jurisdiction.

N. Mohana Rao

Encl: SOP Director of Treasuries & Accounts

To,

- 1). All District Treasury and Accounts Officers in the state.
- 2). The Pay and Accounts Officer, Mangalagiri, Andhra Pradesh, with a request to communicate the same to all the Drawing and Disbursing Officers under their jurisdiction.
- 3). The Pay and Accounts Officer, Andhra Bhavan, New Delhi for information and necessary action.

GSR INFO - www.gsrmaths.in

www.apbadi.net

Digitally Signed by N. Mohana Rao

Date: 01-11-2024 18:56:48 Reason: Approved

Protean eGov Technologies Limited



STANDARD OPERATING PROCEDURE (SOP)

Change in Subscriber's Personal Details by Nodal Office Version 1.1

GSR INFO - www.gsrmaths.in

www.apbadi.net

© 2024 Protean eGov Technologies Limited (Formerly known as NSDL e-Governance Infrastructure Limited), All rights reserved.

Property of Protean eGov Technologies Limited.

No part of this document may be reproduced or transmitted in any form or by any means, electronic or mechanical, including photocopying or recording, for any purpose, without the express written consent of Protean eGov Technologies Limited.



REVISION HISTORY

Sr.	Date of	Ver	Section	Description
No.	Revision		Number	of Change
1		1.0	-	Initial Version
2	30-08-2024	1.1	1 (C)	 Name change requiring PrAO /DTA authorization. Authorisation by NPS Trust user for subsequent name change

GSR INFO - www.gsrmaths.in

Classification: Public	Version No. : 1.1	Page: 2 of 51

Index

Sr No.	Content	
	Existing Process	4
Background	Revised Process	5
	Documents required for Subscriber Name/DoB/DoR/DoJ Change	6
1	Modification in Subscriber Name	
1 (A)	Name change request Initiation by PAO/DTO/DDO	07-12
1 (B)	Name change request Verification PAO/DTO office	13-18
1 (C)	Name change request Authorization PrAO/DTA office	19-23
2	Modification in Date of Birth (DoB)	
2 (A)	DoB change request Initiation by PAO/DTO	24-28
2 (B)	DoB change request Authorization by PAO/DTO/PrAO/DTA Office	29-33
3	Modification in Date of Joining (DoJ)	
3 (A)	DoJ Change Request Initiation by PAO/DTO/DDO	34-37
3 (B)	DoJ Change Request Authorization by PAO/DTO/PrAO/DTA	38-41
4	Modification in Date of Retirement (DoR)	
4 (A)	DoR Change Request Initiation by PAO/DTO/DDO	42-45
4 (B)	DoR Change Request Authorization by PAO/DTO/PrAO/DTA	46-49

GSR INFO - www.gsrmaths.in

Classification: Public	Version No. : 1.1	Page: 3 of 51



Background:

Existing Process:

The subscriber intends to update any of the below mentioned details is required to submit duly filled and signed S2 form and supporting proofs to concerned DDO

- Name
- Date of Birth
- Date of Joining
- Date of Retirement.

Post checking, DDO forwards subscriber details change request along with the documents to concerned PAO/DTO office for verification at PAO/DTO level and onward submission to DTA/Pr AO office.

Pr AO/ DTA office forwards the said request to CRA along with its letter. The same can be submitted either through physical mode or through email by way of scanned copies of documents duly sent through registered email id of PrAO /DTA).

At CRA end, the official verifies the documents provided and processes the subscriber details change request through maker/ checker concept if there is no discrepancy in the same. In case of any discrepancy, the same is informed to the concern Nodal office.

GSR INFO - www.gsrmaths.in

ĺ	Classification: Public	Version No. : 1.1	Page: 4 of 51
	Classification, Lubiic	VEISIOIT NO I. I	i age. 4 oi 31



Revised Process:

The existing process involves submission of documents to CRA and processing of the same through CRA end through its login.

As the offices are engaged with its employees, it would be convenient if the said modification can be able to process by offices through their login at nodal office end.

In view of the same, a new functionality is developed wherein subscriber modification can get processed through office end.

The new functionality allows Nodal Office to **Initiate Request, Authorize pending request and view request status** for above mentioned four type of subscriber details in CRA.

- Name,
- Date of Birth,
- Date of Joining
- Date of Retirement.

This functionality will be available in both CRA and NPSCAN website.

The Matrix for above mentioned updation is as follows:

Flow Matrix for Name Change Request			
Request Initiation by Verification Authorization			
DDO	PAO/DTO	PrAO/DTA	
PAO/DTO	-	PrAO /DTA	
PrAO/DTA (User 1)	-	PrAO/DTA (User 2)	

Flow Matrix for (<mark>Subsequent)</mark> Name Change Request					
Request Initiation	Verificatio n	Verification nAuthorizationAuthorizationAuthorization			
DDO	PAO/DTO	PrAO/DTA	NPS Trust (User 1)	NPS Trust (User 2)	
PAO/DTO	-	PrAO/DTA	NPS Trust (User 1)	NPS Trust (User 2)	
PrAO/DTA (User 1)	-	PrAO/DTA (User 2)	NPS Trust (User 1)	NPS Trust (User 2)	

Flow Matrix for DoB/DoJ/DoR Change Request			
Request Initiation Verification Authorization			
DDO	PAO/DTO	PAO/DTO	
PAO/DTO (User 1)	-	PAO/DTO (User 2)	
PrAO/DTA (User 1)	-	PrAO/DTA (User 2)	

GSR INFO - www.gsrmaths.in

Classification: Public	Version No. : 1.1	Page: 5 of 51



Documents required for Subscriber Name Change:

(Allowed document type:- *.jpeg, *.jpg, *.png, or *.pdf format and size of each document should be between 2KB to 2MB.

Type of Request	Name change	Marriage	Correction and Other
		Self-attested gazette	
	Self-attested gazette copy	copy/Marriage certificate	Self-attested POI
	Self-attested POI in old		
	name	Self-attested POI in old name	Extract of service records
	Self-attested POI in new		
Document to	name	Self-attested POI in new name	S2 Form
be uploaded	Extract of service records	Extract of service records with	
	with new name	new name	
	Proof of bank account with	Proof of bank account with new	
	new name	name	
	S2 Form	S2 Form	

<u>Documents required for Subscriber Date of Birth: (any one from the list)</u>

(Allowed document type-: .pdf,.jpg,.jpeg between size 12 KB to 5 MB.)

- Passport
- Driving License
- > PAN card
- Voter ID card
- AADHAAR
- ➤ High School Mark sheet

<u>Documents required for Subscriber Date of Joining:</u> (any one from the list)

(Allowed document type-: .pdf,.jpg,.jpeg between size 12 KB to 5 MB.)

- Appointment/Offer Letter
- Employee ID card

<u>Documents required for Subscriber Date of Retirement:</u> (any one from the list)

(Allowed document type-: .pdf,.jpg,.jpeg between size 12 KB to 5 MB.)

- ➤ Appointment/Offer Letter
- > Employee ID card

GSR INFO - www.gsrmaths.in

	Classification: Public	Version No. : 1.1	Page: 6 of 51
--	------------------------	-------------------	---------------



1. Modification in Subscriber Name

A. Name Change Request initiation by PAO/DTO/DDO

➤ DDO/PAO office will log in to CRA portal https://cra-nsdl.com/CRA/. Enter "User ID" and password click on "Submit" (Please refer Figure 1)



Figure 1

Click on option "Transaction" and sub menu "Subscriber Personal Details Update" (Please refer Figure 2)

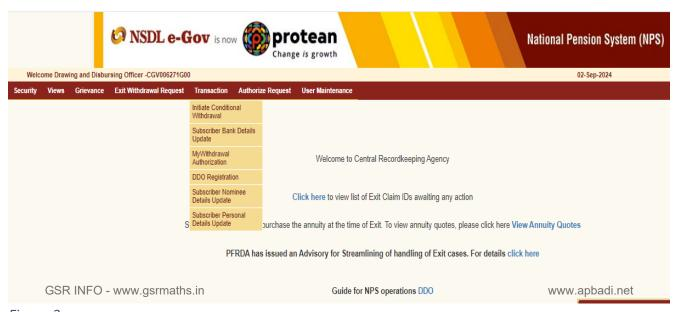


Figure 2

Classification: Public	Version No. : 1.1	Page: 7 of 51
------------------------	-------------------	---------------



> Click on option "Initiate" and Enter PRAN. Click on "Submit" (Please refer Figure 3)

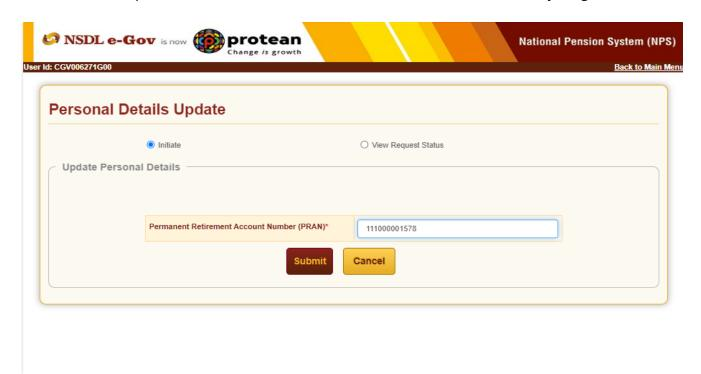


Figure 3

Existing subscriber details available in CRA will be displayed on screen. (Please refer Figure
 4). Click on "Edit"



Figure R INFO - www.gsrmaths.in

Classification: Public	Version No. : 1.1	Page: 8 of 51
------------------------	-------------------	---------------



> Select the Change Type, "Subscriber Name". Select reason for name change request form available list. (*Please refer Figure 5*).

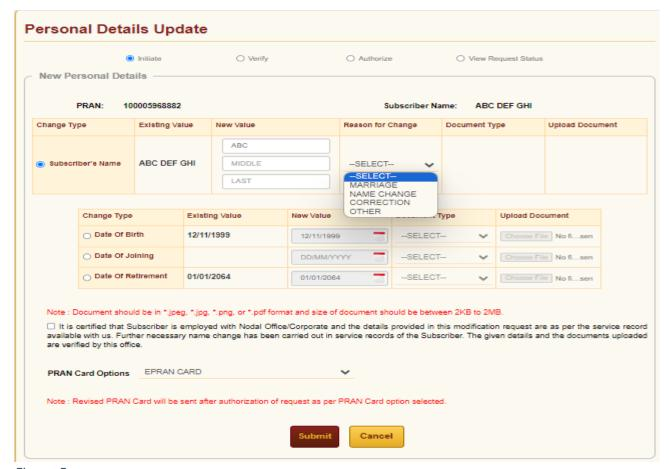


Figure 5

➤ Upload the supporting document proof for name change and tick on the declaration. Select PRAN card option and click on **"Submit"** (*Please refer Figure 6 and 7*).

GSR INFO - www.gsrmaths.in

Classification: Public	Version No. : 1.1	Page: 9 of 51
------------------------	-------------------	---------------



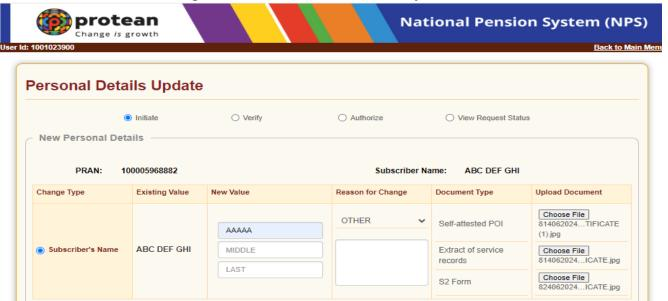


Figure 6

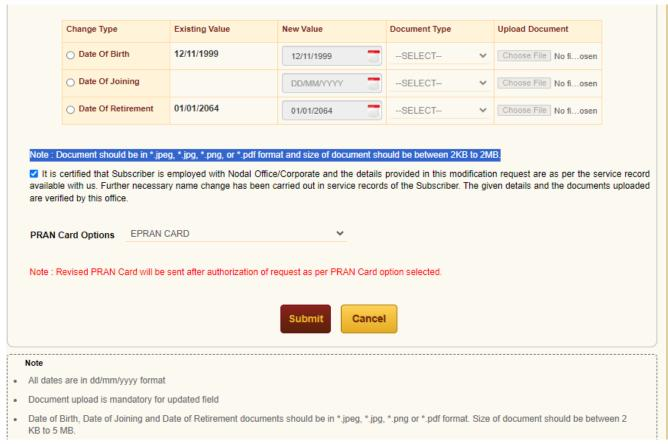
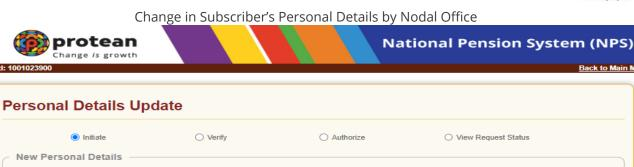


Figure 7

New details as captured in CRA system will be visible on screen" (Please refer Figure 8).
Click on "Confirm"

GSR INFO - www.gsrmaths.in

Classification: Public	Version No. : 1.1	Page: 10 of 51
------------------------	-------------------	----------------



New Details

ABC

Confirm

It is certified that Subscriber is employed with Nodal Office/Corporate and the details provided in this modification request are as per the service record available with us. Further necessary name change has been carried out in service records of the Subscriber. The given details and the documents uploaded

Cancel

Subscriber Name : ABC DEF GHI Date Of Retirement : 01/01/2064

Uploaded Document

<u>.</u>

Figure 8

PRAN: 100005968882

Change Type

Subscriber's Name

are verified by this office.

Count: 1

Date Of Birth: 12/11/1999

Existing Details

ABC DEF GHI

➤ Request will be captured successfully and acknowledge number will be displayed on screen. (Please refer Figure 9).

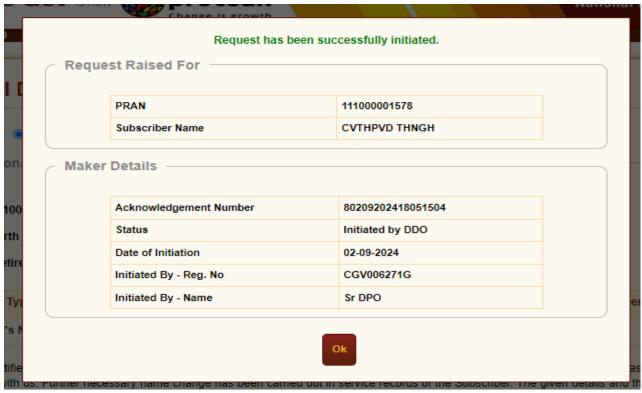


Figure 9

GSR INFO - www.gsrmaths.in

www.apbadi.net

➤ To view status of request, click on "Transaction" → "Subscriber Personal Details Update" → "View Request Status" -> "Submit" Please refer Figure 10 and 11).

Classification: Public Version No. : 1.1	Page: 11 of 51
--	----------------



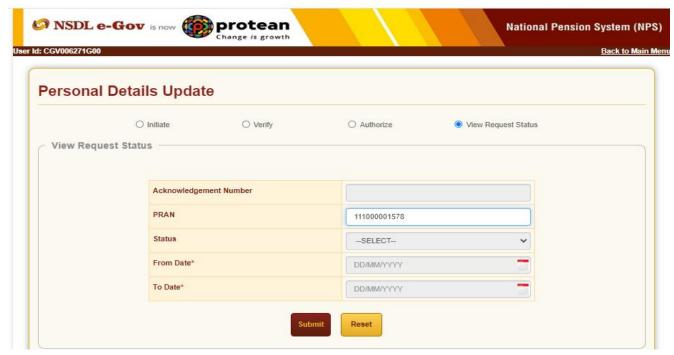


Figure 10

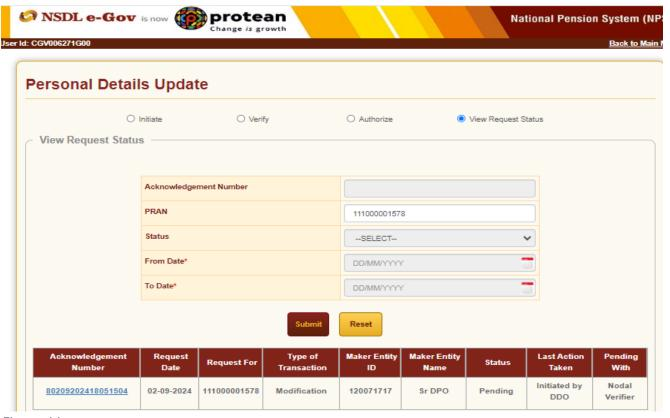


Figure 11

GSR INFO - www.gsrmaths.in

Classification: Public Ver	sion No. : 1.1 Page: 12 of 51
----------------------------	-------------------------------



B. Name Change Request Verification PAO/DTO office

Subscriber name change request Initiated by DDO nodal office needs to be **verified by PAO/DTO nodal office** for further authorization by PrAO/DTA office.

In case PAO/DTO nodal office has initiated change request, PrAO office will able to authorize the request.

Verification of request by PAO /DTO:

PrAO nodal office will log in to CRA portal https://cra-nsdl.com/CRA/. Enter "User ID" and password click on "Submit" (Please refer Figure 12)

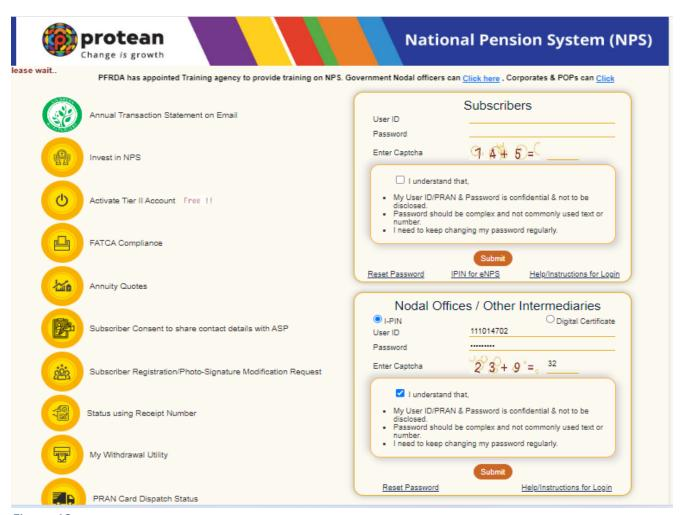


Figure 12

GSR INFO - www.gsrmaths.in

Classification: Public	Version No. : 1.1	Page: 13 of 51
------------------------	-------------------	----------------

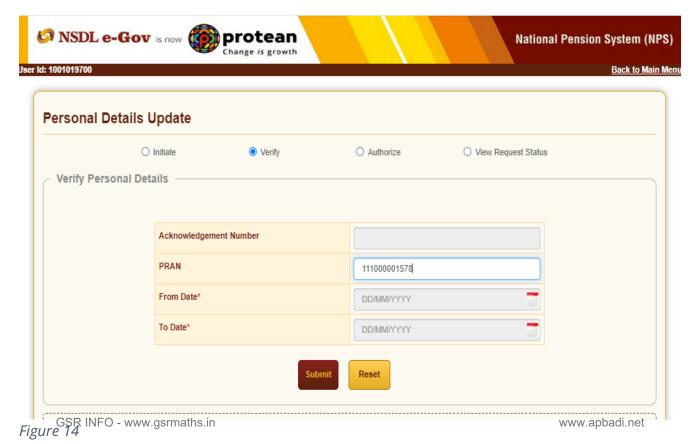


➤ Click on option Transaction--→ Subscriber Personal Details Update--→ "Verify". Enter PRAN/acknowledgement ID. Click on "Submit."

(Please refer Figure 13 and 14)



Figure 13



Classification: Public Version No. : 1.1 Page: 14 of 51



➤ Details of pending request will be visible on screen. (*Please refer Figure 15,16 and 17*). To check and verify the details entetred by PAO office, click of hyperlink "Acknowledgement number".

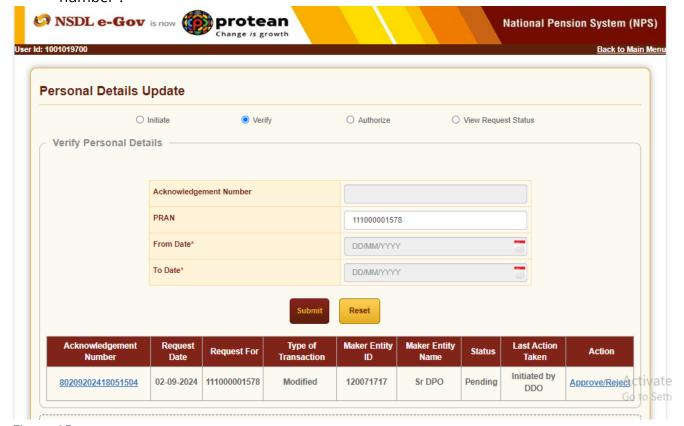


Figure 15



Figure 16

0-1-1





Figure 17

➤ PAO nodal office can Accept/Rejet the request based on details enterered and documents uploaded in CRA system. To see the upoded documents click on "Uploaded document" icon (Please refer Figure 18)

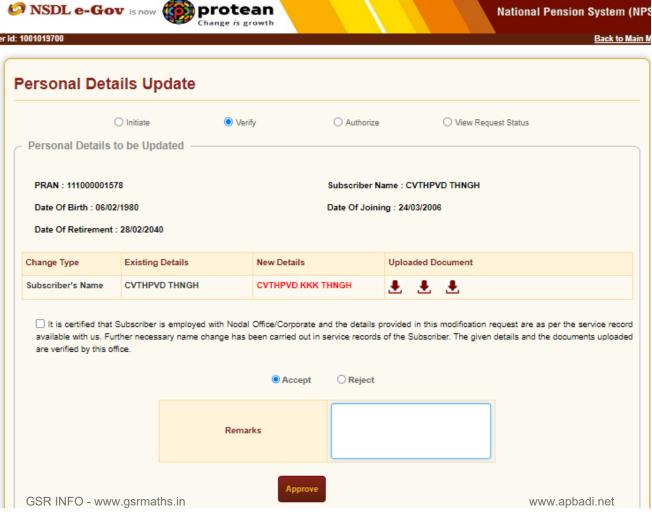


Figure 18

Classification: Public	Version No. : 1.1	Page: 16 of 51
------------------------	-------------------	----------------



> Click on "Confirm" to submit the details. (Please refer Figure 19).

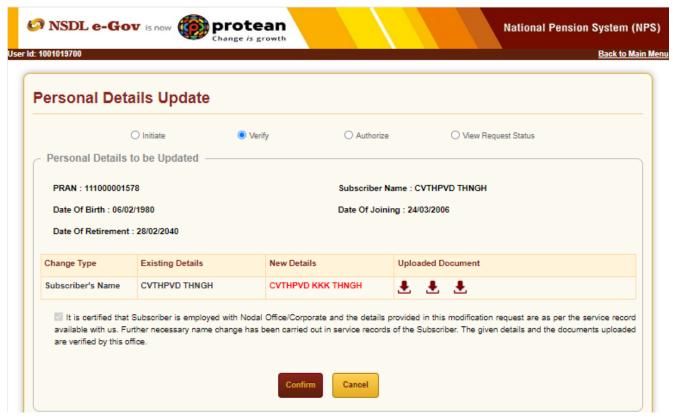


Figure 19

On successful authorization of request acknowledgement details will be visible on screen. (Please refer Figure 20).



Classification: Public	Version No. : 1.1	Page: 17 of 51
------------------------	-------------------	----------------

Figure 20

➤ To view status of request, click on "Transaction" → "Subscriber Personal Details Update" → "View Request Status" → "Submit" (Please refer Figure 21 and 22).

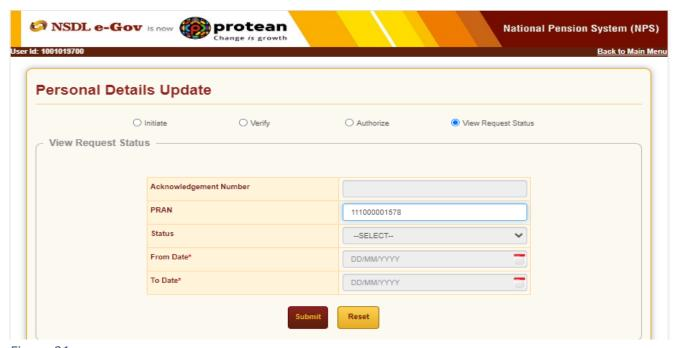


Figure 21

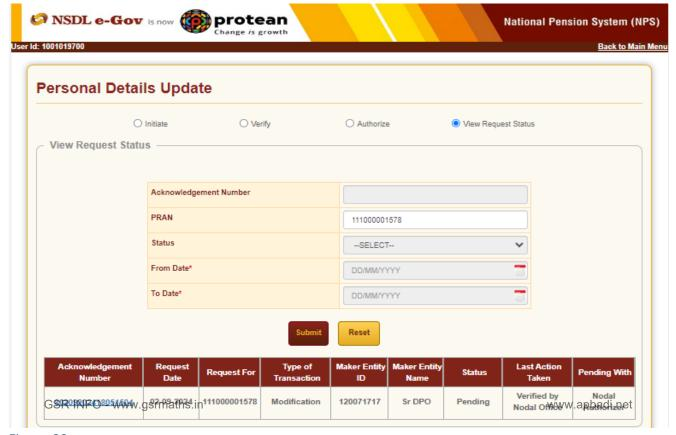


Figure 22

Classification: Public	Version No. : 1.1	Page: 18 of 51
------------------------	-------------------	----------------



C. Name Change Request Authorization PrAO/DTA office

PrAO nodal office will log in to CRA portal https://cra-nsdl.com/CRA/. Enter "User ID" and password click on "Submit" (Please refer Figure 23)



Figure 23

➤ Click on option Transaction--→ Subscriber Personal Details Update--→ "Authorize". Enter PRAN/acknowledgement ID. Click on "Submit."

(Please refer Figure 24 and 25)

GSR INFO - www.gsrmaths.in





Change in Subscriber's Personal Details by Nodal Office orotean **National Pension System (NPS)** Change *is* growth Navigate to NPSCAN 22-Aug-2024 Know more on fund transfer through NACH Authorize DDO Shift Request Welcome to Central Recordkeeping Agency Click here to view list of Exit Claim IDs awaiting any action FATCA Self Certification FATCA File Upload Subscriber is required to purchase the annuity at the time of Exit. To view annuity quotes, please click here View Annuity Quotes FATCA File Status Nodal Bank Details will be observed as NPS Service Fortnight in all Nodal Offices to promote awareness regarding NPS among all the subscribers. This campaign will be service oriented towards the subscribers and aimed at awareness building and improved information disserved in the subscribers are subscribers. Authorize Subscriber Shifting by Source Verify Subscriber Shifting Grievance pending for resolution Redemption of NON-NP: Retired life ka sahara, NPS hamara

Figure 24

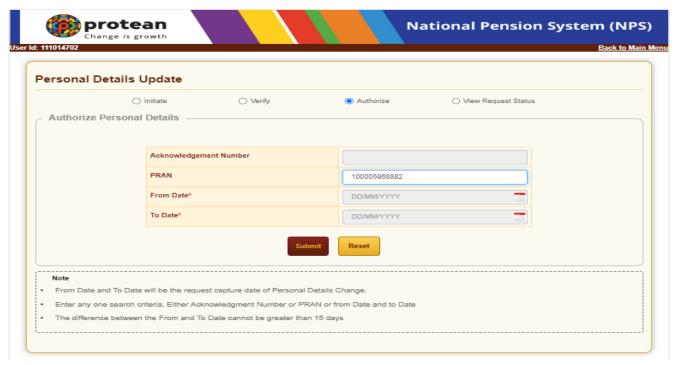


Figure 25

➤ PrAO nodal office can Approve/Rejet the request based on details enterered and documents uploaded in CRA system. To see the upoded documents click on "Uploaded document" icon.

GSR INFO - www.gsrmaths.in

www.apbadi.net

Office can mention reason for rejection/accepatance of request while authoriation. (*Please refer Figure 26*).

Classification: Public	Version No. : 1.1	Page: 20 of 51
------------------------	-------------------	----------------



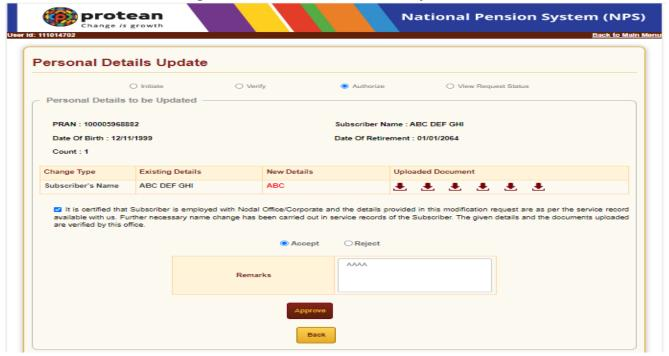


Figure 26

Click on "Confirm" to submit the details. (Please refer Figure 27).

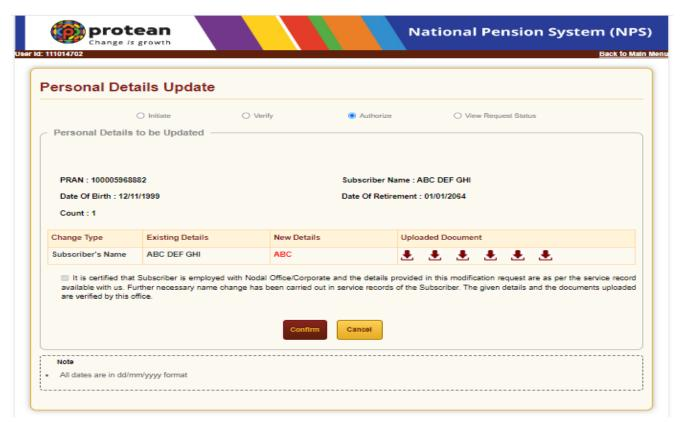


Figure 27 GSR INFO - www.gsrmaths.in

www.apbadi.net

On successful authorization of request acknowlwdgement details will be visible on screen. (Please refer Figure 28).

Classification: Public	Version No. : 1.1	Page: 21 of 51
------------------------	-------------------	----------------



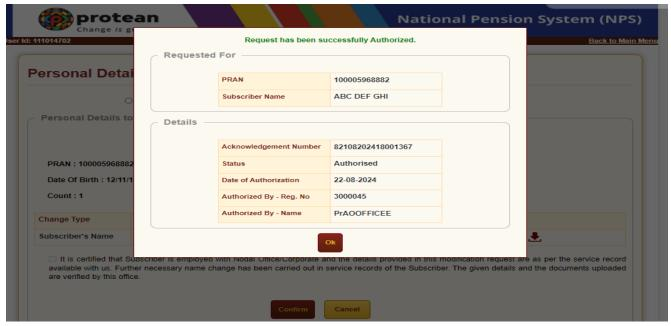


Figure 28

➤ To view status of request, click on "Transaction" → "Subscriber Personal Details Update" → "View Request Status" → "Submit" (Please refer Figure 29 and 30).

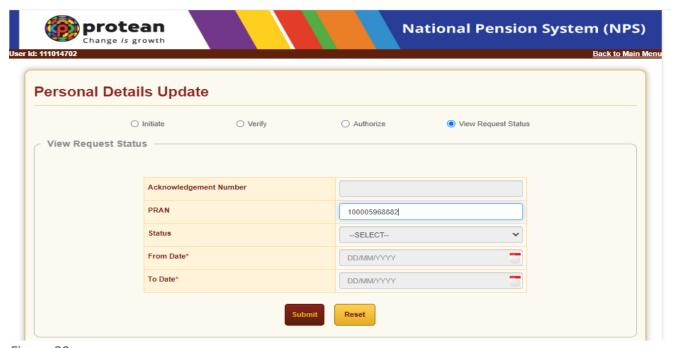


Figure 29

GSR INFO - www.gsrmaths.in

Classification: Public Ve	ersion No. : 1.1	Page: 22 of 51
---------------------------	------------------	----------------

Change in Subscriber's Personal Details by Nodal Office

National Pension System (NPS)

Back to Main I

Personal Details Update

Initiate

View Request Status

Acknowledgement Number

100005968882

--SELECT--

DD/MM/YYYY

DD/MM/YYYY

PAOOFFEECE

PAOOFFEECE

Status

Accepted

Pending

Last Action Tak

Authorized by

NPS Trust

Authorized by

NPS-Trust

Reset

Entity ID

10010239

10010239

Figure 30

80208202418001313

82108202418001367

Any subsequent name change request received for the same subscriber:

Modification

Modification

PRAN

Status

From Date*

To Date*

Request

02-08-2024

21-08-2024

Request For

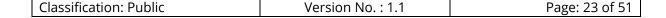
100005968882

100005968882

In case if name change is request is received again for the same subscriber, the said request is required to be verified and authorised by NPS trust user. The initial process will remain the same as mentioned above. Once the request is authorised by PrAO/DTA, the name will be updated only the same is verified and authorised by NPS Trust user.

The Status of such request can be seen in CRA on clicking acknowledgement number hyperlink." (*Please refer Figure 31*).

GSR INFO - www.gsrmaths.in





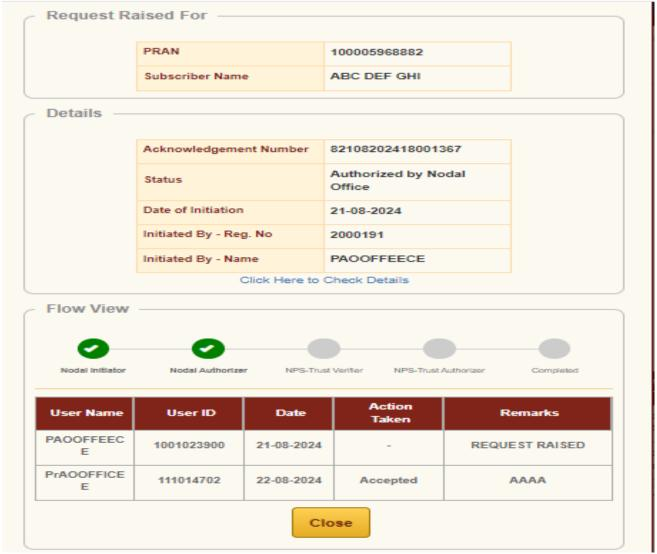


Figure 31

2. Modification in Date of Birth (DoB)

- Date of Birth (DoB) change request Initiated by DDO nodal office need to be verified and authorized by PAO/DTO nodal office.
- Date of Birth (DoB) change request Initiated by nodal office PAO/DTO/PrAO/DTA user 1 can be authorized by PAO/DTO PrAO/DTA nodal office User 2.

GSR INFO - www.gsrmaths.in

www.apbadi.net

A) Date of Birth Change Request initiation by PAO/DTO

Classification: Public Version No. : 1.1 Page: 24 of 51



➤ DDO/PAO office will log in to CRA portal https://cra-nsdl.com/CRA/. Enter "User ID" and password click on "Submit" (Please refer Figure 32)

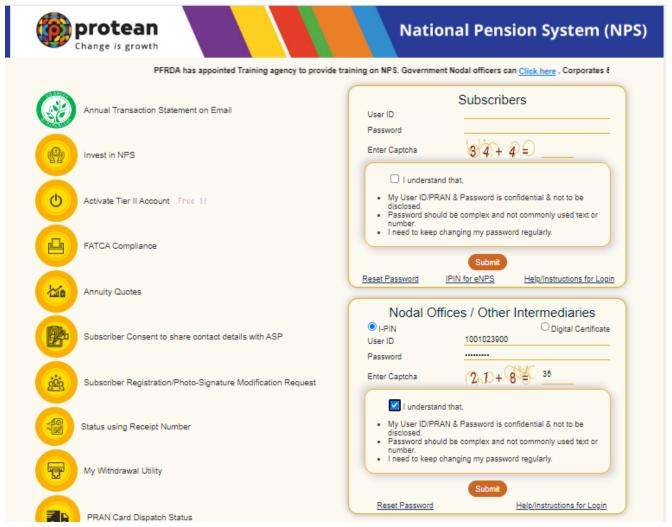


Figure 32

Click on option "Transaction" and sub menu "Subscriber Personal Details Update" (Please refer Figure 33)

GSR INFO - www.gsrmaths.in

Classification: Public	Version No. : 1.1	Page: 25 of 51
------------------------	-------------------	----------------

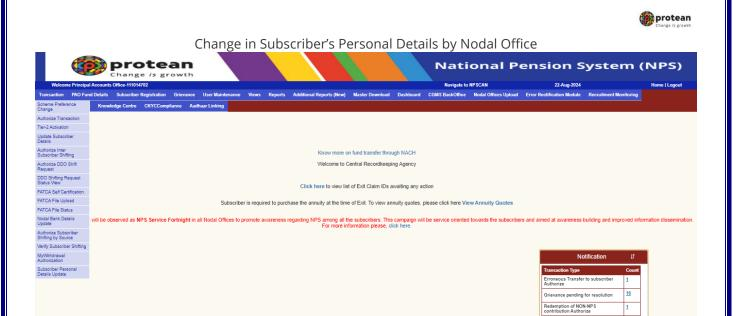


Figure 33

Click on option "Initiate" and Enter PRAN. Click on "Submit" (Please refer Figure 34)

Retired life ka sahara, NPS hamara

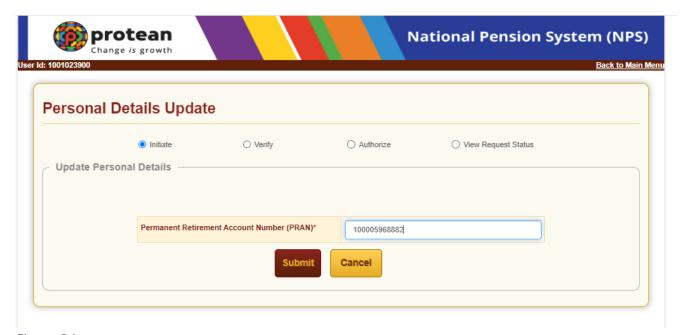


Figure 34

> GSTeleCother@hamgeh Type, "Date of Birth". Select supporting proof formwavailable list and Upload document. Tick the declaration. Click on "Submit" (Please refer Figure 35 and 36).

Classification: Public	Version No. : 1.1	Page: 26 of 51
------------------------	-------------------	----------------

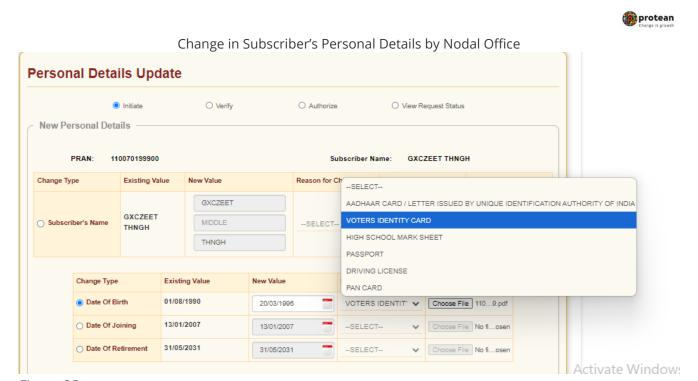


Figure 35

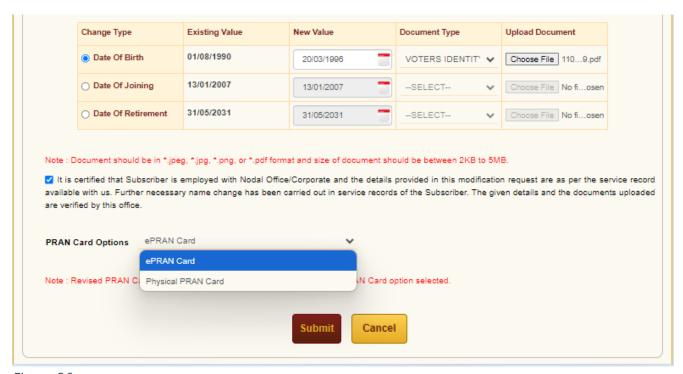


Figure 36

The subscriber is having option to receive PRAN card either through e-PRAN or can opt for physical copy of the same. The subscriber can click on PRAN card option and choose the option and submit accordingly.

> Gstpdated.DoBswillibeivisible on screen click on "Confirm" to proceed. (Please referatigure 37).

Classification: 1 abile	Classification: Public	Version No. : 1.1	Page: 27 of 51
-------------------------	------------------------	-------------------	----------------



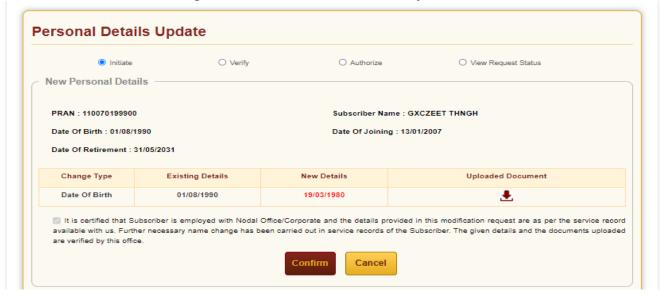


Figure 37

> Details will be saved successfully and acknowledgement number will be visible on screen. (Please refer Figure 38).

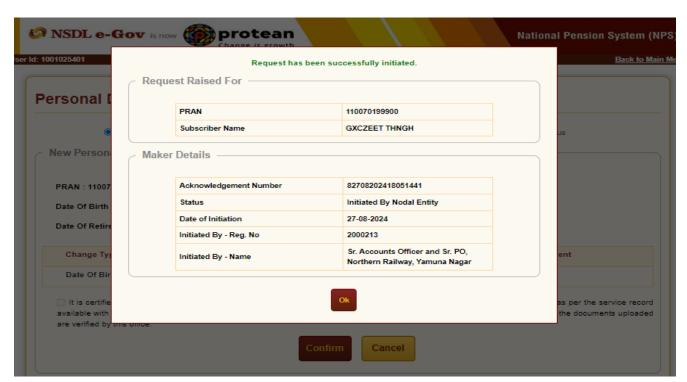


Figure 38

GSR INFO - www.gsrmaths.in

www.apbadi.net

Status of request can be seen in CRA log in. (Please refer Figure 39).

Classification: Public	Version No. : 1.1	Page: 28 of 51
------------------------	-------------------	----------------



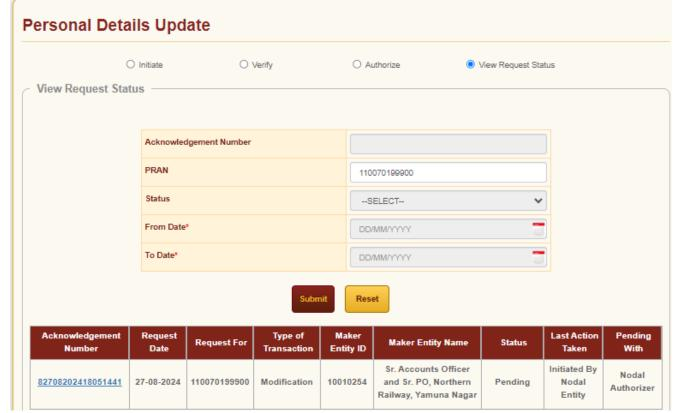


Figure 39

GSR INFO - www.gsrmaths.in





B. Authorization by PAO/DTO/PrAO/DTA Office

Date of Birth (DoB) change request Initiated by nodal office PAO/DTO/PrAO/DTA user 1 can be authorized by PAO/DTO PrAO/DTA nodal office User 2.

PAO/DTO/PrAO/DTA office will log in to CRA portal https://cra-nsdl.com/CRA/. Enter "User ID" and password click on "Submit" (Please refer Figure 40)

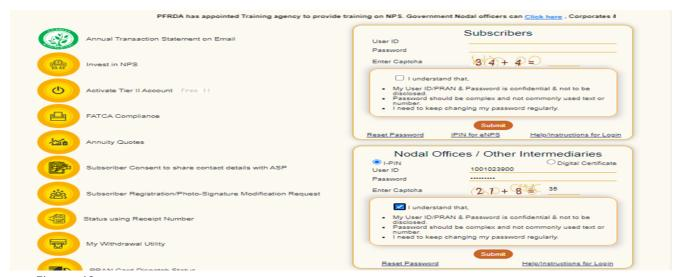


Figure 40

Click on option "Transaction" and sub menu "Subscriber Personal Details Update" (Please refer Figure 41)

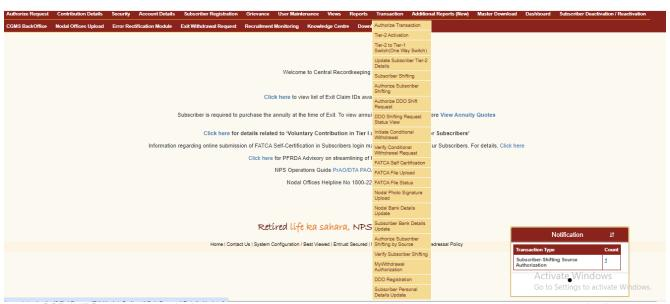


Figure SR INFO - www.gsrmaths.in

www.apbadi.net



Click on option "Authorize", enter PRAN details and click on "Submit" (Please refer Figure 42)
 (In case request is initiate by DDO office PAO/DTO office needs to verify the same before

Personal Details Update

Initiate Verify Authorize View Request Status

Authorize Personal Details

Acknowledgement Number

PRAN

I10070199900|

From Date*

DD/MMYYYY

To Date*

DD/MMYYYY

Page 1

Figure 42

authorization)

Existing details pending for authorization will be available on screen. Click on hyperlink acknowledgement number to check the details entered by maker. (Please refer figure 43)

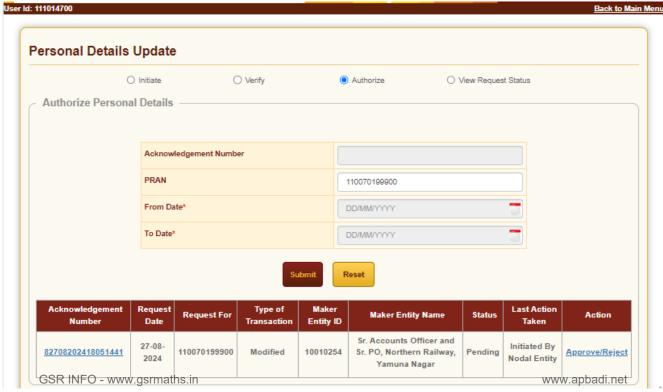


Figure 43

Classification: Public	Version No. : 1.1	Page: 31 of 51
------------------------	-------------------	----------------



> The following details will appear on the screen (Refer figure 44)



Figure 44

➤ Nodal office can download and see document uploaded by maker to check the details entered. Click on "Confirm". (Please refer Figure 45 and 46)

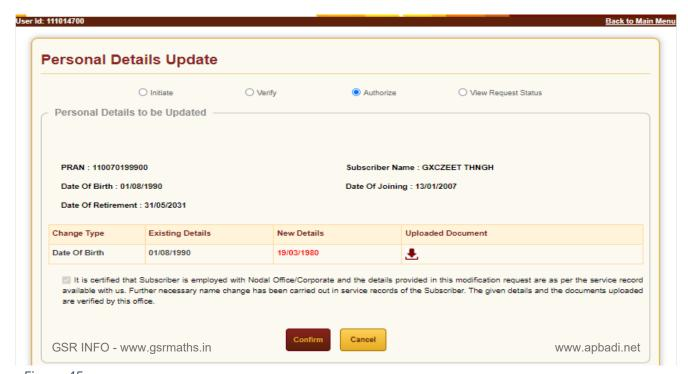


Figure 45

Classification: Public Version No.	o.: 1.1 Page: 32 of 51
------------------------------------	------------------------



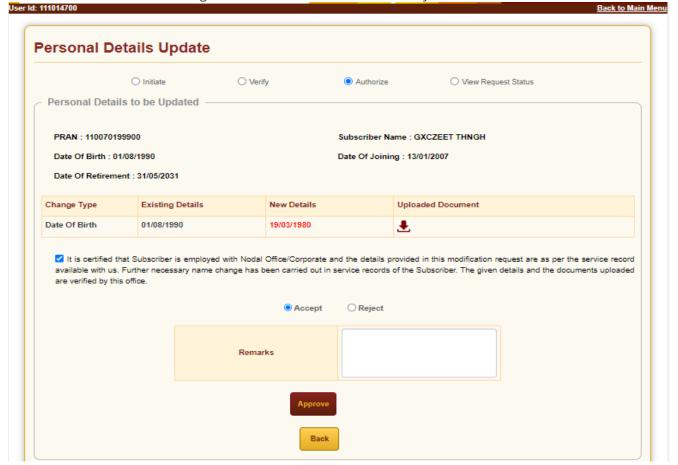


Figure 46

> The following screen will appear on successful authorization. (Please refer Figure 47)

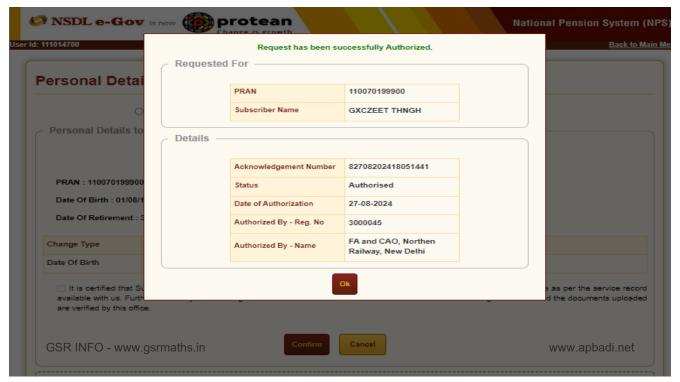


Figure 47

Classification: Public	Version No. : 1.1	Page: 33 of 51
------------------------	-------------------	----------------



> Status of request can be seen in CRA log in. (Please refer Figure 48).

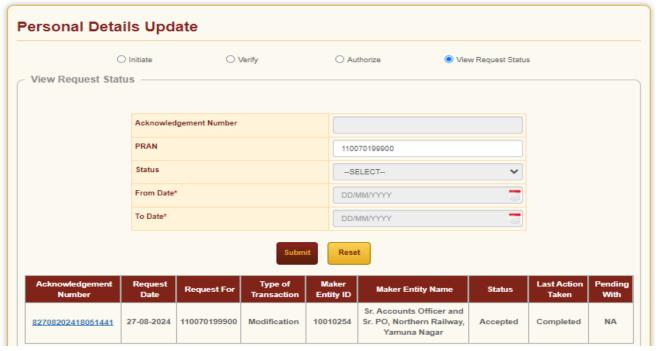


Figure 48

	Classification: Public	Version No · 1 1	Page: 34 of 51
--	------------------------	------------------	----------------



3. Date of Joining Change Request initiation by PAO/DTO/DDO

Date of Joining (DoJ) change request Initiated by **DDO** nodal office need to be **authorized** by PAO/DTO nodal office.

Date of Joining (DoJ) change request Initiated by nodal office PAO/DTO/PrAO/DTA user 1 can be authorized by PAO/DTO PrAO/DTA nodal office User 2.

A. Change Request initiation by PAO/DTO

> DDO/PAO office will log in to CRA portal https://cra-nsdl.com/CRA/. Enter "User ID" and password click on "Submit" (Please refer Figure 49)

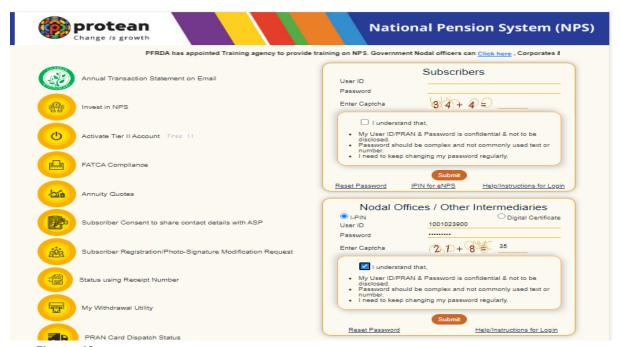
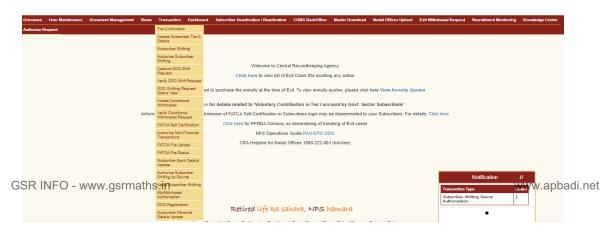


Figure 49

Click on option "Transaction" and sub menu "Subscriber Personal Details Update" (Please refer Figure 50)



Classification: Public	Version No. : 1.1	Page: 35 of 51
------------------------	-------------------	----------------

> Click on option "Initiate" and Enter PRAN. Click on "Submit" (Please refer Figure 51)

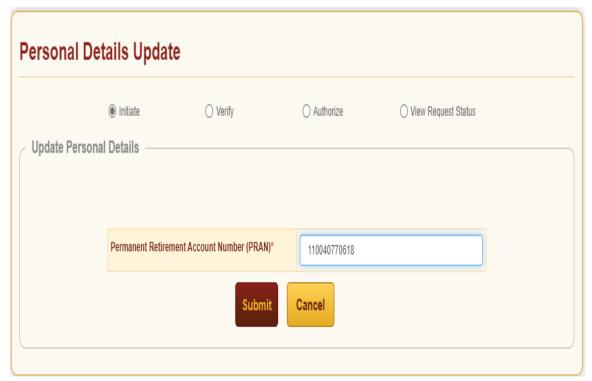


Figure 51

 CRA system will display current details present in given PRAN and to edit the same click on "Edit" (Please refer Figure 52)

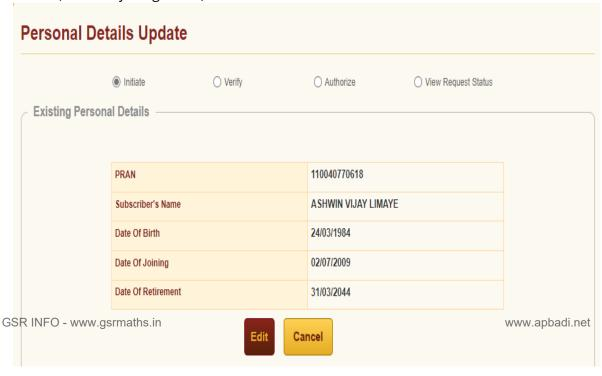




Figure 52

> Select the Change Type, "Date of Joining". Select supporting proof form available list and Upload document. Tick the declaration. Click on "Submit" (Please refer Figure 53 and 54).

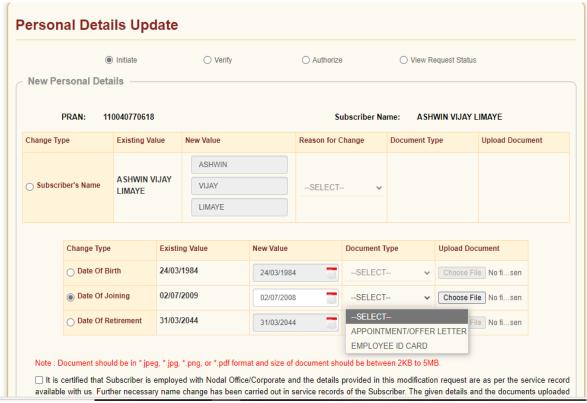


Figure 53

GSR INFO - www.gsrmaths.in

Classification: Public	Version No. : 1.1	Page: 37 of 51
------------------------	-------------------	----------------



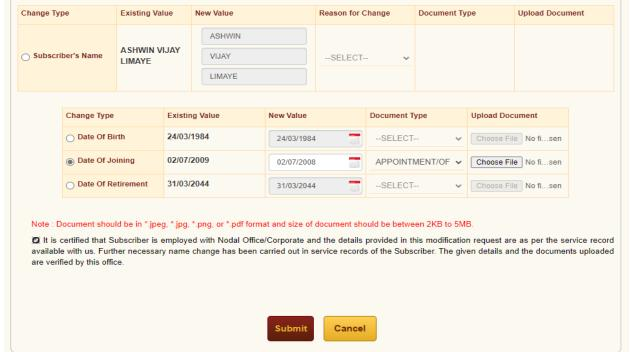


Figure 54

> Updated DoJ will be visible on screen click on "Confirm" to proceed. (Please refer Figure 55).

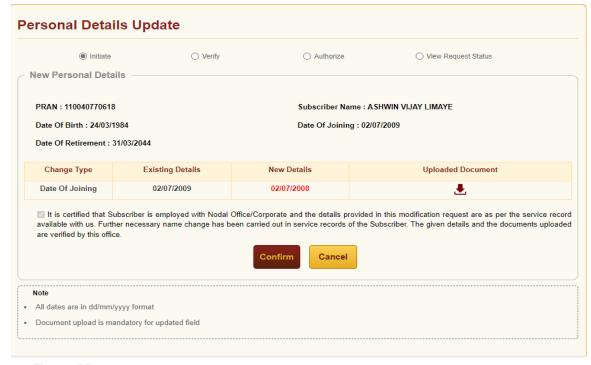


Figure 55

GSR INFO - www.gsrmaths.in

Classification: Public Version No. : 1.1 Page: 38 of 51



Details will be saved successfully and acknowledgement number will be visible on screen. (Please refer Figure 56).

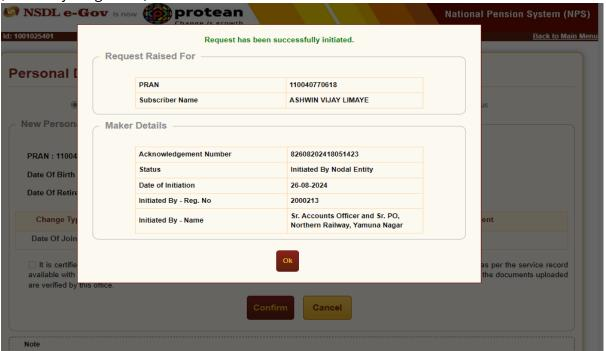
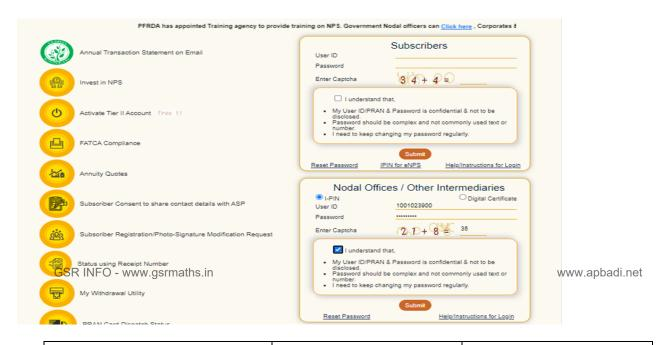


Figure 56

B. Authorization by PAO/DTO/PrAO/DTA Office

Date of Joining (DoJ) change request Initiated by nodal office PAO/DTO/PrAO/DTA user 1 can be authorized by PAO/DTO PrAO/DTA nodal office User 2. PAO/DTO/PrAO/DTA office will log in to CRA portal https://cra-nsdl.com/CRA/. Enter "User ID" and password click on "Submit" (Please refer Figure 57)



Classification: Public Version No. : 1.1 Page: 39 of 51

Figure 57

Click on option "Transaction" and sub menu "Subscriber Personal Details Update" (Please refer Figure 58)



Figure 58

Click on option "Authorize", enter PRAN details and click on "Submit" (Please refer Figure 59)

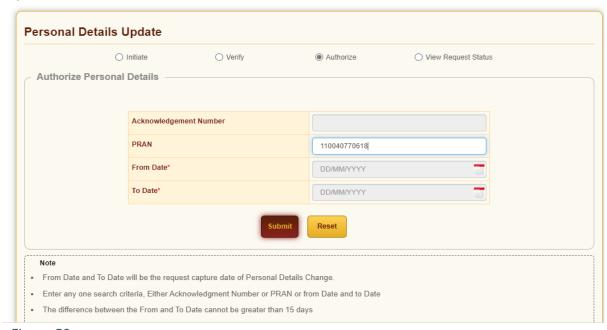


Figure 59

Existing details pending for authorization will be available on screen. Click on hyperlink acknowledgement number to check the details entered by maker. Nodal office can download and see document uploaded by maker to check the details entered. Click on "Accept". Also tick declaration (*Please refer figure 60 and 61*)

Classification: Public	Version No. : 1.1	Page: 40 of 51



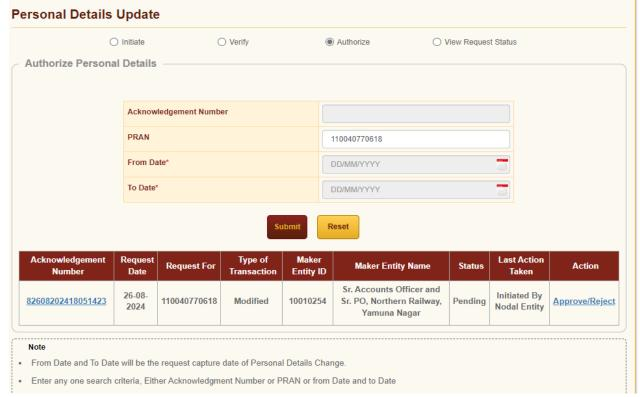


Figure 60

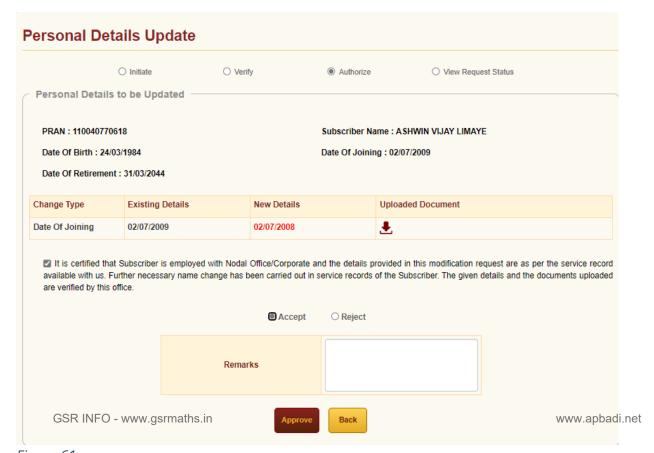


Figure 61

Classification: Public Version No. : 1.1 Page: 41 of 5	Classification: Public	Version No. : 1.1	Page: 41 of 51
--	------------------------	-------------------	----------------



Nodal office needs to verify confirmation screen and Click on "Confirm" (Please refer figure 62)

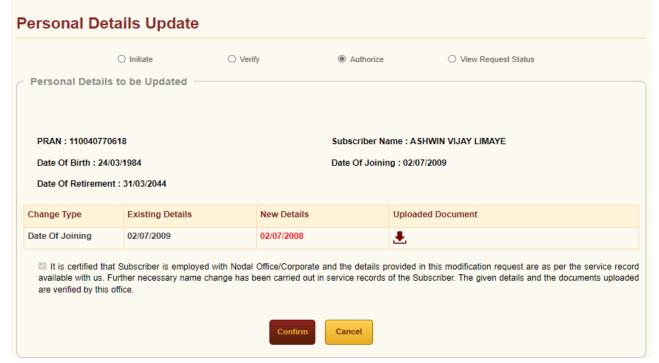


Figure 62

> The following screen will appear on successful authorization. (Please refer Figure 63)

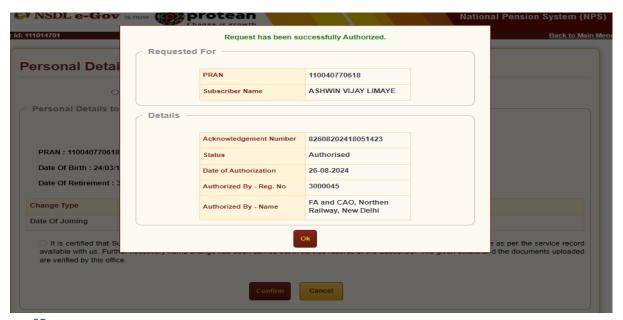


Figure 63
GSR INFO - www.gsrmaths.in

Classification: Public Version No. : 1.1 Page: 42 of 51



> Status of request can be seen in CRA log in. (Please refer Figure 64).

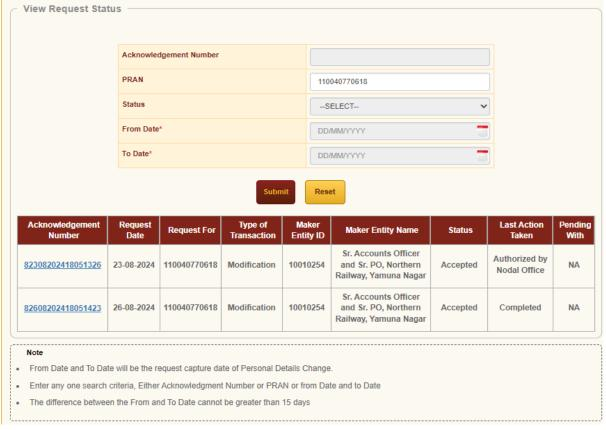


Figure 64

4. Modification in Date of Retirement:

Date of Retirement (DoR) change request Initiated by **DDO** nodal office need to be **authorized** by PAO/DTO nodal office.

Date of Retirement (DoR) change request Initiated by nodal office PAO/DTO/PrAO/DTA user 1 can be authorized by PAO/DTO PrAO/DTA nodal office User 2.

A. Change Request initiation by PAO/DTO

➤ DDO/PAO office will log in to CRA portal https://cra-nsdl.com/CRA/. Enter "User ID" and password click on "Submit" (Please refer Figure 65)

GSR INFO - www.gsrmaths.in

Classification: Public	Version No. : 1.1	Page: 43 of 51
------------------------	-------------------	----------------





Figure 65

> Click on option "Transaction" and sub menu "Subscriber Personal Details Update" (Please refer Figure 66)

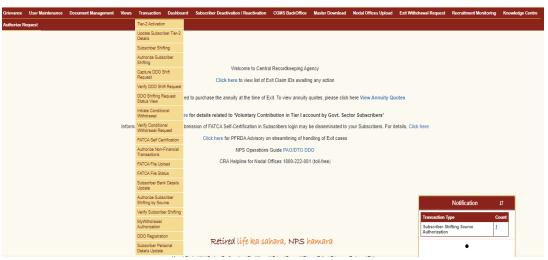


Figure 66

GSR INFO - www.gsrmaths.in

Classification: Public	Version No. : 1.1	Page: 44 of 51
------------------------	-------------------	----------------



> Click on option "Initiate" and Enter PRAN. Click on "Submit" (Please refer Figure 67)

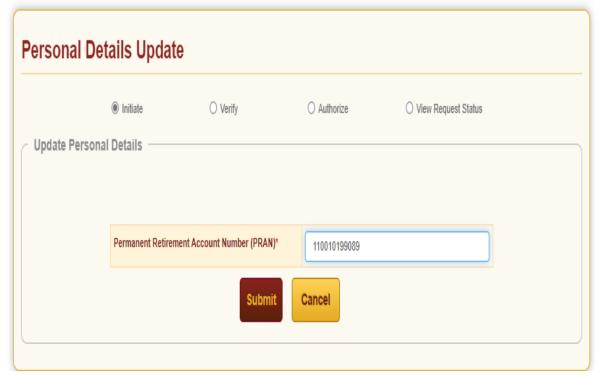
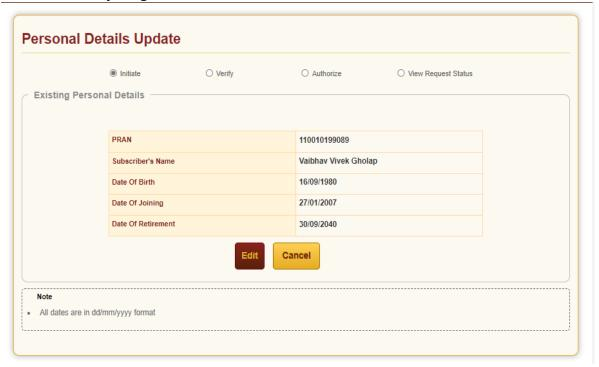


Figure 67

 CRA system will display current details present in given PRAN and to edit the same click on "Edit" (Please refer Figure 68)



G\$#\$INF@68www.gsrmaths.in

Classification: Public	Version No. : 1.1	Page: 45 of 51
Classification, Fublic	VELSIOTI INC 1.1	rage. 45 01 51



➤ Select the Change Type **as "Date of Retirement".** Select supporting proof form available list and Upload document. Tick the declaration. Click on **"Submit"** (*Please refer Figure 69 and 70*).

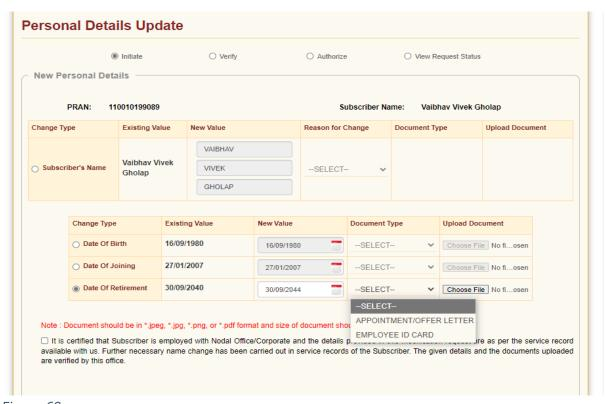
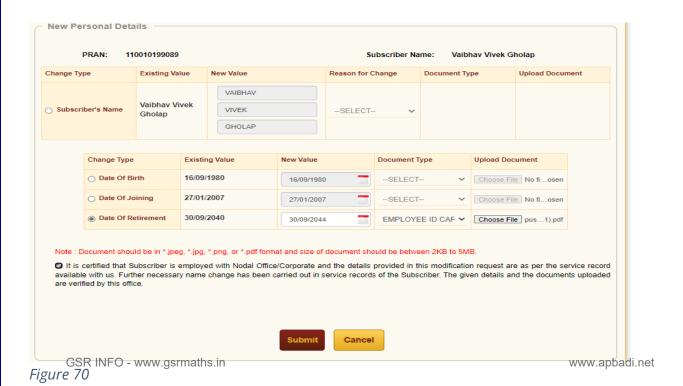


Figure 69



|--|



> Updated DoR will be visible on screen click on "Confirm" to proceed. (Please refer Figure 71).

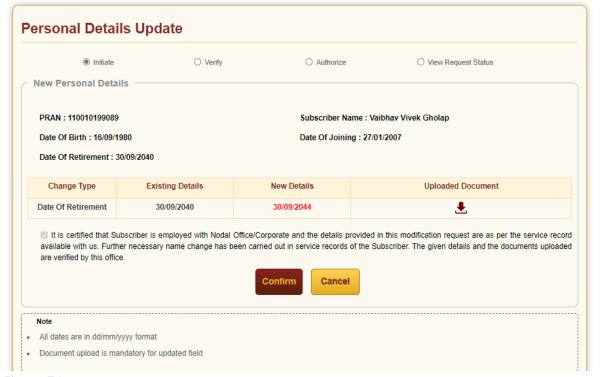


Figure 71

> Details will be saved successfully and acknowledgement number will be visible on screen. (Please refer Figure 72).

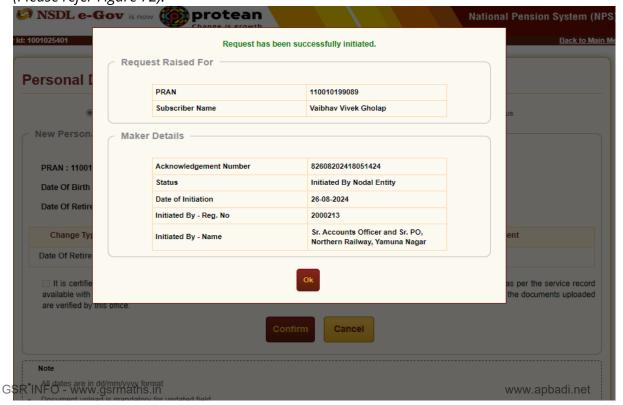


Figure 72

Classification: Public	Version No. : 1.1	Page: 47 of 51
i Classification, Fublic	1 VELSIOITINO I. I	1 Fage. 47 01 31



B. Authorization by PAO/DTO/PrAO/DTA Office

Date of Retirement (DoR) change request Initiated by nodal office PAO/DTO/PrAO/DTA user 1 can be authorized by PAO/DTO PrAO/DTA nodal office User 2. PAO/DTO/PrAO/DTA office will log in to CRA portal https://cra-nsdl.com/CRA/. Enter "User ID" and password click on "Submit" (Please refer Figure 73)

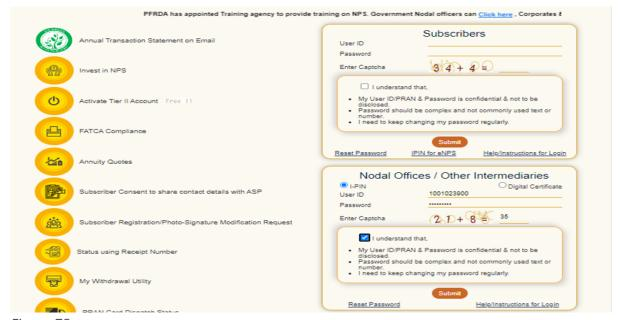


Figure 73

Click on option "Transaction" and sub menu "Subscriber Personal Details Update" (Please refer Figure 74)

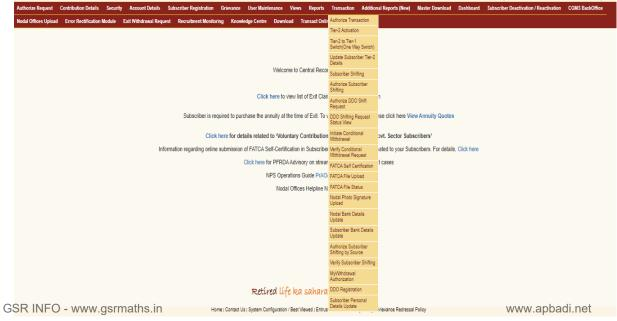


Figure 74

Classification: Public	Version No. : 1.1	Page: 48 of 51
------------------------	-------------------	----------------



Click on option "Authorize", enter PRAN details and click on "Submit" (Please refer Figure 75)

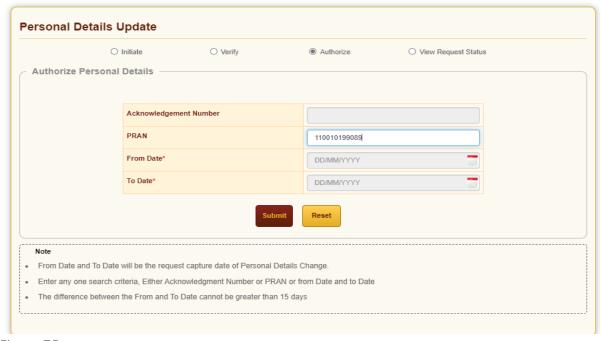


Figure 75

Existing details pending for authorization will be available on screen. Click on hyperlink acknowledgement number to check the details entered by maker. Nodal office can download and see document uploaded by maker to check the details entered. Click on "Accept". Also tick declaration (Please refer figure 76 and 77)

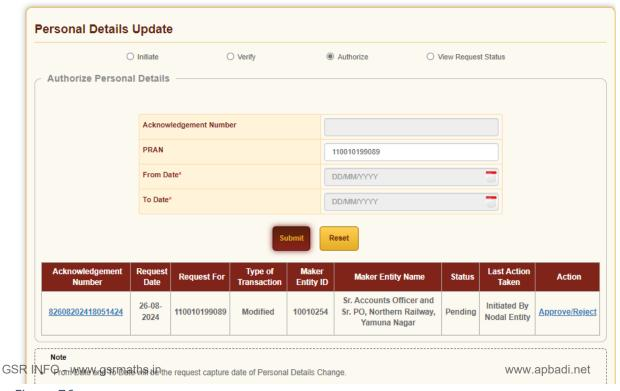


Figure 76

Classification: Public	Version No. : 1.1	Page: 49 of 51
------------------------	-------------------	----------------



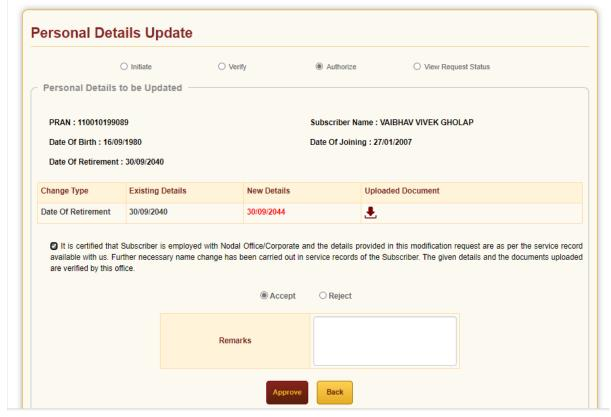


Figure 77

Nodal office needs to verify confirmation screen and Click on "Confirm" (Please refer figure 78)

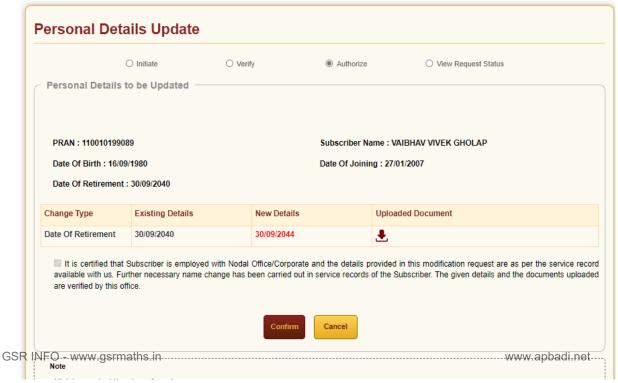


Figure 78

Classification: Public	Version No. : 1.1	Page: 50 of 51
------------------------	-------------------	----------------



> The following screen will appear on successful authorization. (Please refer Figure 79)

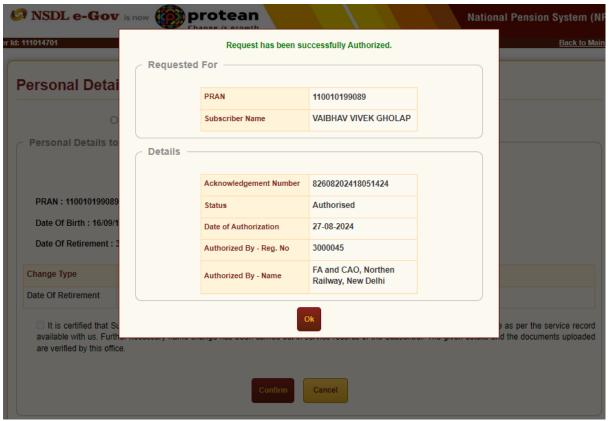


Figure 79

GSR INFO - www.gsrmaths.in

